

## D92014-

base number

Finish Options

 $1. To \ build\ a\ product\ code\ in\ our\ configurator\ select\ the\ specify\ button\ on\ the\ base\ model\ \#\ product\ page$ 

2. To build a manual product code on this datasheet choose from the options listed below in blue font and add the suffix to the base model #

#### GENERAL

Series: Dau	
Subseries: Dau Single	
Brand: Milan	
Division: Design	
Mounting Type: Surface	
Mounting Location: Ceiling	
Subcategory: Downlight	

Mounting Location: Ceiling
Subcategory: Downlight
PHYSICAL
Shape: Cube
Length (mm): 80
Length (in): 3 1/8
Width (mm): 80
Width (in): 3 ½
Height (mm): 87
Height (in): $3\frac{7}{16}$
Light Distribution: Direct
Weight (kg): 0.82
Weight (lbs): 1.81
Fixture Finish: BAL / MWL / BSL
Fixture Material: Extruded Aluminum

ELECTRICAL
Number of Lamps: 1
Lamp Type: LED Retrofit
Lamp Shape: MR16
Bulb Included: Bulb Not Included
Max. Wattage Per Lamp (W): 4
Lamp Base: GU10
Input Voltage (V): 120

#### LED

### OPTICAL

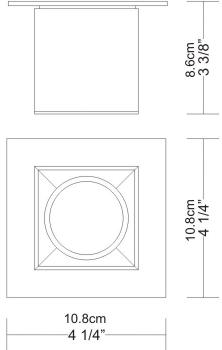
# RATINGS AND CERTIFICATIONS

Certified By: Certified for North American Standards

IP rating: IP20





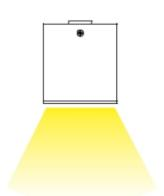


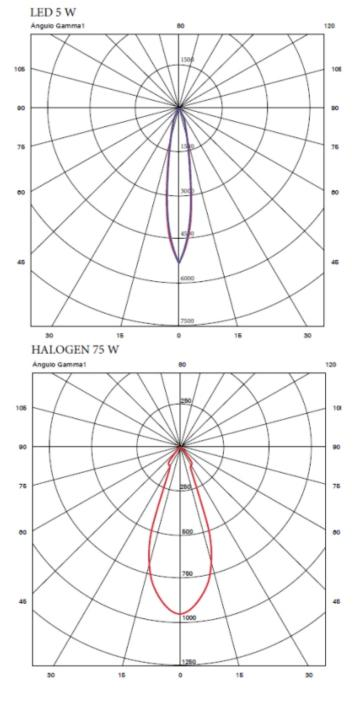




D92014-

PROJECT	
ТУРЕ	
SPECIFIER	
QUANTITY	
DATE	









#### D92126R9-

base number

Options

1.To build a product code in our configurator select the specify button on the base model # product page

2. To build a manual product code on this datasheet choose from the options listed below in blue font and add the suffix to the base model #

#### GENERAL

Series: Dau	
Subseries: Dau Single	
Brand: Milan	
Division: Design	
Mounting Type: Surface	
Mounting Location: Ceiling	
Subcategory: Downlight	

Mounting Location: Ceiling
Subcategory: Downlight
PHYSICAL
Shape: Cube
Length (mm): 80
Length (in): $3\frac{1}{8}$
Width (mm): 80
Width (in): 3 ½
Height (mm): 91
Height (in): 3 <sup>9</sup> / <sub>16</sub>
Light Distribution: Direct
Fixture Finish: BAL / MWL / BSL
Fixture Material: Extruded Aluminum
FLECTRICAL

Lamp Type: LED	
Input Wattage (W): 10	
Total Output Wattage (W): 9.3	
Dimming: Tri-Mode (Non-Dimming and Phase and 0-10V Dimming)	Dimming (120Vac only)
Driver Included: No	
Driver Location: Remote	
Driver Type: Constant Current	
Input Voltage (V): 120 - 277	
Constant Current (MA): 350	

LEL	
Nur	mber of LEDs: 1
Col	or Temperature (°K): 3000
Max	c. Delivered Lumen (lm): 956
CRI	: >90 CRI
Lan	np Life (hrs): 50000

#### OPTICAL

#### RATINGS AND CERTIFICATIONS

Certified By: Certified for North American Standards IP rating: IP20

PROJECT	
ТҮРЕ	
SPECIFIER	
QUANTITY	
DATE	



80mm 3 1/8"

80mm 3 1/8"

108mm 41/4" 108mm 414"

J-Box cover plate included

80mm 3 1/8"

91 mm 3 <sup>9/16</sup>"

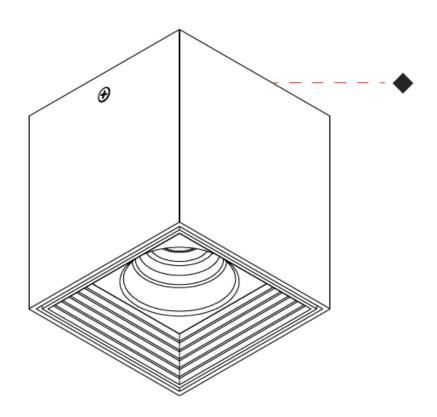






D92126R9-

PROJECT	
TYPE	_
SPECIFIER	_
QUANTITY	_
DATE	







#### D92130R9-

base number

Finish Options

1.To build a product code in our configurator select the specify button on the base model # product page

2. To build a manual product code on this datasheet choose from the options listed below in blue font and add the suffix to the base model #

#### GENERAL

Series: Dau	
Subseries: Dau Single	
Brand: Milan	
Division: Design	
Mounting Type: Surface	
Mounting Location: Ceiling	
Subcategory: Downlight	

Mounting Location: Ceiting	
Subcategory: Downlight	
PHYSICAL	
Shape: Cube	
Length (mm): 50	
Length (in): 2	
Width (mm): 50	
Width (in): 2	
Height (mm): 60	
Height (in): 2 3/8	
Light Distribution: Direct	
Fixture Finish: BAL / MWL / BSL	
Fixture Material: Extruded Aluminum	


Fixture Material: Extruded Aluminum				
	ELECTRICAL			
	Lamp Type: LED			
	Input Wattage (W): 5			
	Dimming: Electronic Low Voltage Dimming			
	Input Voltage (V): 120Vac Direct Line			
	LED			
	Number of LEDs: 1			
	Color Temperature (°K): 3000			
	Max. Delivered Lumen (lm): 500			
	CRI: >90 CRI			
	Lamp Life (hrs): 50000			

### OPTICAL

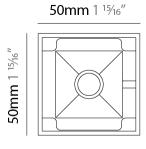
#### RATINGS AND CERTIFICATIONS

Certified By: Certified for North American Standards

IP rating: IP20



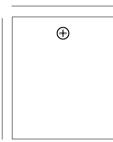






50mm 1 15/16"

60mm 2 <sup>3</sup>/<sub>8</sub>"







D92130R9-

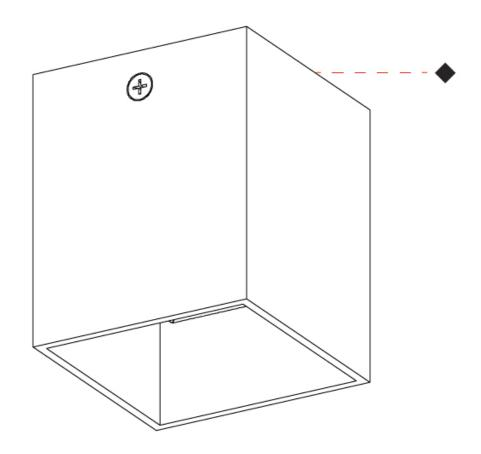
PROJECT

TYPE

SPECIFIER

QUANTITY

DATE





# **ZANEEN**®

# **DAU SINGLE TRACK**

#### D96048R9-

base number

Options

 $1. To \ build\ a\ product\ code\ in\ our\ configurator\ select\ the\ specify\ button\ on\ the\ base\ model\ \#\ product\ page$ 

2. To build a manual product code on this datasheet choose from the options listed below in blue font and add the suffix to the base model #

#### GENERAL

Series: Dau	
Subseries: Dau Single	
Brand: Milan	
Division: Design	
Mounting Type: Track	
Mounting Location: Ceiling	
Subcategory: Spots	

#### PHYSICAL

Shape: Cube	
Width (mm): 80	
Width (in): 3 1/8	
Height (mm): 165	
Height (in): 6 ½	
Light Distribution: Adjustable / Direct	
Fixture Finish: BAL / MWL / BSL	
Fixture Material: Extruded Aluminum	

#### **ELECTRICAL**

EEE C. M. C. L.
Number of Lamps: 1
Lamp Type: LED
Total Output Wattage (W): 9.3
Dimming: Phase Dimming (120Vac Only)
Input Voltage (V): 120

#### LED

Number of LEDs: 1	
Color Temperature (°K): 3000	
Max. Delivered Lumen (lm): 956	
CRI: >90 CRI	
Lamp Life (hrs): 50000	

#### OPTICAL

# RATINGS AND CERTIFICATIONS

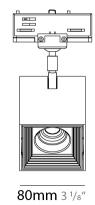
Certified By: Certified for North American Standards

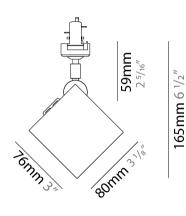
IP rating: IP20

PROJECT		
ТҮРЕ		
SPECIFIER		
QUANTITY		
DATE		









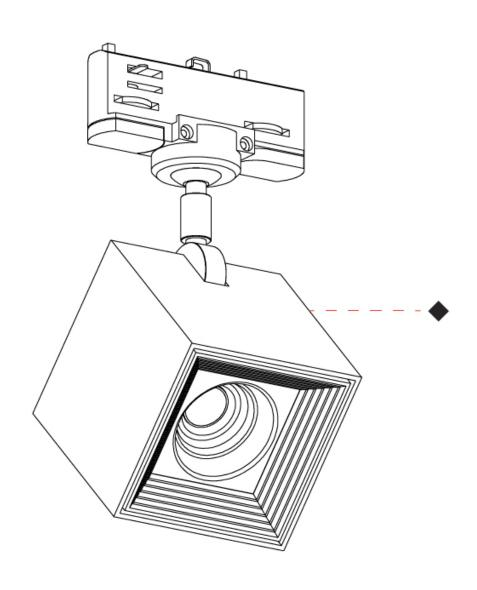




# **DAU SINGLE TRACK**

D96048R9-

PROJECT			
TYPE			
SPECIFIER			
QUANTITY			
DATE			







# **DAU SINGLE TRACK**

#### D96052-

base number

Options

1.To build a product code in our configurator select the specify button on the base model # product page

2. To build a manual product code on this datasheet choose from the options listed below in blue font and add the suffix to the base model #

#### **GENERAL**

Series: Dau Subseries: Dau Single Brand: Milan Division: Design Mounting Type: Track Mounting Location: Ceiling Subcategory: Spots

#### PHYSICAL

Shape: Cube Width (mm): 80 Width (in): 3 1/8 Height (mm): 162 Height (in): 6 \% Light Distribution: Adjustable / Direct Fixture Finish: BAL / MWL / BSL Fixture Material: Extruded Aluminum

**ELECTRICAL** Number of Lamps: 1 Lamp Type: LED Retrofit Bulb Included: Bulb Not Included Max. Wattage Per Lamp (W): 8 Lamp Base: GU10 Driver Included: No Input Voltage (V): 120

## LED

# OPTICAL

# RATINGS AND CERTIFICATIONS

Certified By: Certified for North American Standards

IP rating: IP20









# DAU

-	PROJECT
-	ТҮРЕ
,	SPECIFIER
-	QUANTITY
ı	DATE

#### **Fixture Finish**







**Digital:** Not all screens are calibrated the same, and therefore, colors will appear differently between screens. **Physical:** When texture is involved, there will be variations in color, character and tone within a product series and between product families.





# DAU

# **LEGEND**

П		_			special LED (upon request) RGR_RGRW_tunable
	floor-mounted	¥	pivotable	⊛	special LED (upon request) RGB, RGBW, tunable, gold+, meat+, art+, fashion+
7	wall and ceiling: recessed and surface mounted	S	rotating	0	warm dim / natural dimming LED
$\uparrow$	ceiling-mounted and wall-mounted	Œ	illuminate tilted	0	rechargeable battery powered
$\rightarrow$	wall-mounted	I	color of suspension cable	THESE	fixture with natural vivid LED (upon request)
Y	omni-directional light distribution	↓	length of suspension cable	CRI	color rendering index
	direct light distribution		reflector degree selection	<b>(K)</b>	color temperature
	direct/indirect light distribution	s s	super spot	(LM)	lumen (luminous flux)
Y	indirect light distribution	*	lens	₩ <u></u>	efficacy (lumens per watt)
	asymmetric light distribution	$\otimes$	lens pack	UGR	Unified Glare Rating (UGR) range from 5-40
X	aura light distribution	0	shine ring	*	marine grade (AISI 316 stainless steel)
R	round wall or ceiling cut-out	0	integrated shine ring with diffuser	3	walk on
7	square wall or ceiling cut-out		free individual colors 01-29	<b>②</b>	drive on
4	the supplied jig specifies the cutout dimensions	Ĉ	individual colors: 00 (free of charge), 01-25 (extra charge)	DSC	Dark Sky Compliance
<b>□+,</b> +	minimum distance (meters) lamp - object	<b>•</b>	luminaire part to be colored (F1)	Ġ	Americans with Disabilities Act (less than 4" off the wall located between 27"-84" from floor)
$\hat{\pm}$	recessed depth	lack	luminaire part to be colored (F2)		lamp protected against explosion
<b></b>	ceiling thickness in mm		luminaire part to be colored (F3)		blown glass using traditional methods by master glass blower
1	ceiling thickness selection		luminaire part to be colored (F4)	<b>♦</b> ®	acoustic material
	dimmable DP (phase), DV (0-10V), DD (dali), DS (step-dim)	•	luminaire part to be colored (F5)		protection class I, protection insulation
<b>₹</b>	included or excluded LED driver/transformer/ control gear	•	color of 3-circuit adaptor		protection class II, protection insulation
8	separately switchable	$\odot$	indirect diffuser	. <b>(1)</b>	ETL Certified to UL and CSA Standards
<b>9</b>	sensor	O	direct diffuser	։ (Մ) ու	UL Certified to UL and CSA Standards
	remote control	1	ball-proof (upon request)	<b>(1)</b>	CSA Certified to UL and CSA Standards
9	available upon request	0	accessory	<b>(Z</b> )	Certified for North American Standards

# **IP RATING**

IP20	protected against ingress of solid bodies greater than 12.5mm (finger)
IP33	protected against ingress of solid bodies greater than 2.5mm protected against sprays of water up to 60 degrees from the vertical (rain)
IP40	protected against ingress of solid bodies greater than 1mm (wire) no protection against the ingress of moisture
IP43	protected against ingress of solid bodies greater than 1mm (wire) protected against sprays of water up to 60 degrees from the vertical (rain)
IP44	protected against ingress of solid bodies greater than 1mm (wire) protected against water splashed from all directions
IP54	protected against limited ingress of dust (wet rooms/covered outdoor areas) protected against water splashed from all directions
IP65	protected against ingress of dust protected against jets of water
IP66	protected against ingress of dust protected against powerful jets of water or heavy seas
IP67	protected against ingress of dust protected against immersion of water between 15cm - 1m for 30 minutes
IP68	protected against ingress of dust protected against immersion of water under pressure for long periods

# **IK RATING**

above the surface)

IK02	above the surface)
IK03	protected against 0.35 joules impact (equivalent to 0.25kg mass dropped from 140mm above the surface)
IK04	protected against 0.5 joules impact (equivalent to 0.25kg mass dropped from 200mm above the surface)
IK05	protected against 0.7 joules impact (equivalent to 0.25kg mass dropped from 280mm above the surface)
IKO6	protected against 1 joules impact (equivalent to 0.25kg mass dropped from 400mm above the surface)
1K07	protected against 2 joules impact (equivalent to 0.5kg mass dropped from 400mm above the surface) $$
IK08	protected against 5 joules impact (equivalent to 1.7kg mass dropped from 300mm above the surface)
IK09	protected against 10 joules impact (equivalent to 5.0kg mass dropped from 200mm above the surface)

protected against 20 joules impact (equivalent to 5.0kg mass dropped from 400mm above the surface)

protected against 0.14 joules impact (equivalent to 0.25kg mass dropped from 56mm

protected against 0.2 joules impact (equivalent to 0.25kg mass dropped from 80mm